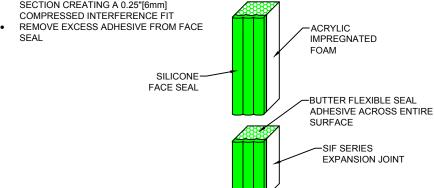
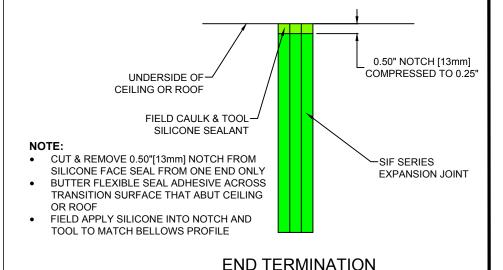


NOTE:

- INSURE BOTH ENDS ARE CUT SQUARE
- FIELD APPLY FLEXIBLE SEAL ADHESIVE ACROSS ENTIRE BUTT END SURFACE
- PUSH NEXT SECTION OF SIF INTO PREVIOUS SECTION CREATING A 0.25"[6mm]



VERTICAL BUTT-SPLICE





50 MM WAY PENDERGRASS, GA. 30567 706-824-7500 PHONE 800-241-3460 TOLL FREE 706-824-7501 FAX

www.mm-usa.com

For Spec-Data, Install Guides and other data visit www.mm-usa.com

RIGHTS OF DESIGN

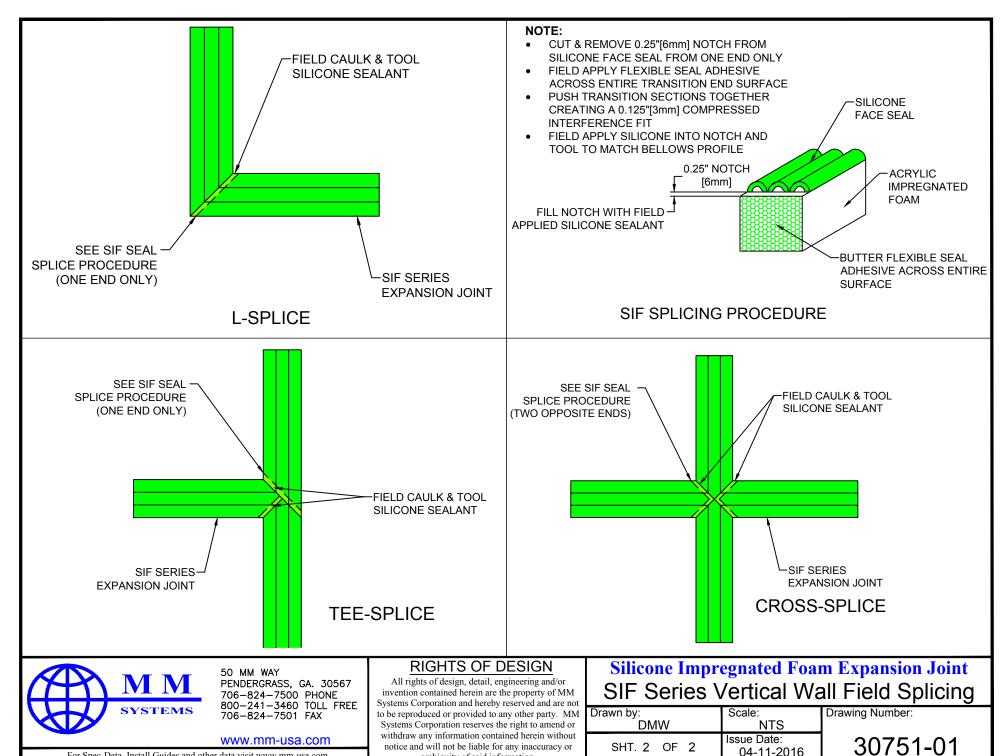
All rights of design, detail, engineering and/or invention contained herein are the property of MM Systems Corporation and hereby reserved and are not to be reproduced or provided to any other party. MM Systems Corporation reserves the right to amend or withdraw any information contained herein without notice and will not be liable for any inaccuracy or ambiguity of said information.

Silicone Impregnated Foam Expansion Joint SIF Series Vertical Wall Field Splicing

Drawn by:	Scale:
DMW	NTS
SHT. 1 OF 2	Issue Date: 04-11-2016

Drawing Number:

30751-01



ambiguity of said information.

For Spec-Data, Install Guides and other data visit www.mm-usa.com